Glass Panels



Glass Spigots



Glass Top Rails



Stainless Glass Posts



1 / 127

Glass Standoffs



Stainless Glass Clamps



Shower Screen Hardware



Glass Fence Gate Hardware



Glass Fence Bracing Clamps



Pool Fence Accessories



Sort by

Results 1 - 60 of 812

Page 1 of 14

- Start
- Prev
- 1

- 2 3 4 5 6 7 8 9 10 Next End



900x970x 8mm Gate Panel

900x970 x 8mm Gate Panel

\$ 86.00

Quantity:



Polished Sliding Shower Installation Kit

- 2 x Door Upper Rollers
- 2 x Door Stabiliser Guides
- 2 x Fixed Panel Rail Connectors
- 2 x Stoppers
- 1 x Recessed Round Handle
- 1 x Floor Guide
- 2 x Rail Wall Brackets

\$ 212.00

Finish

Quantity:

Add to Cart



Black Sliding Shower Installation Kit

Kit	Inc	חוו	DC.
IXIL		uu	CO.

- 2 x Door Upper Rollers2 x Door Stabiliser Guides
- 2 x Fixed Panel Rail Connectors
- 2 x Stoppers1 x Recessed Round Handle
- 1 x Floor Guide2 x Rail Wall Brackets

Finish

Quantity:

Add to Cart



Nickle Sliding Shower Installation Kit

Kit Includes:

• 2 x Door Upper Rollers

- 2 x Door Stabiliser Guides
- 2 x Fixed Panel Rail Connectors
- 2 x Stoppers
- 1 x Recessed Round Handle
- 1 x Floor Guide
- 2 x Rail Wall Brackets

\$ 279.00			
Finish			
Quantity:			
Add to Cart			

Brushed Brass/Gold Sliding Shower Installation Kit

Kit Includes:

- 2 x Door Upper Rollers
- 2 x Door Stabiliser Guides
- 2 x Fixed Panel Rail Connectors
- 2 x Stoppers

•	1	Х	Recessed	Round	Handle
---	---	---	----------	-------	--------

- 1 x Floor Guide
- 2 x Rail Wall Brackets

\$ 254.00

Finish

Quantity:

Add to Cart



1650mm Polished Chrome Sliding Shower Screen Rail

- Length: 1650mm
- Finish: Polished Chrome
- Opening: Suits wall to wall openings of 1200mm to 1540mm
 Rail Dimensions: 30mm high x 10mm wide
- Pre-Drilled and ready to install with modular panels.
- Simply cut down ends to desired overall width.

\$ 129.00

\$ 110.00	
Length	
Finish	
Quantity:	
Add to Cart	
_	
1650mm Matt Black Sliding Shower Screen Rail	
Length: 1650mm	
Finish: Matt Black	

9 / 127

L	е	n	g	t	h

Finish

Quantity:

Add to Cart



1650mm Brushed Nickel Sliding Shower Screen Rail

- Length: 1950mm
- Finish: Brushed Nickel
 Opening: Suits wall to wall openings of 1200mm to 1540mm
- Rail Dimensions: 30mm high x 10mm wide
- Pre-Drilled and ready to install with modular panels.
- Simply cut down ends to desired overall width.

\$ 114.00

Length	
Finish	
Quantity:	
Add to Cart	
· ·	
-	
1650mm Brushed Brass/Gold Sliding Shower Screen Rail	
• Length: 1650mm	
 Finish: Brushed Brass/Gold Opening: Suits wall to wall openings of 1200mm to 1540mm 	
 Rail Dimensions: 30mm high x 10mm wide Pre-Drilled and ready to install with modular panels. Simply cut down ends to desired overall width. 	
• Simply cut down ends to desired overall width.	
\$ 145.00	
Length	
Finish	

Quantity:

Add to Cart



1950mm Polished Chrome Sliding Shower Screen Rail

- Length: 1950mmFinish: Polished Chrome
- Opening: Suits wall to wall openings of 1200mm to 1540mm
- Rail Dimensions: 30mm high x 10mm wide
- Pre-Drilled and ready to install with modular panels.
- Simply cut down ends to desired overall width.

\$ 114.00

Length

Finish

Quantity:	
Add to Cart	
-	
1950mm Matt Black Sliding Shower Screen Rail	
 Length: 1950mm Finish: Matt Black Opening: Suits wall to wall openings of 1540mm to 1940mm Rail Dimensions: 30mm high x 10mm wide Pre-Drilled and ready to install with modular panels. Simply cut down ends to desired overall width. 	
\$ 147.00	
V 147.00	
Length	
Finish	
Quantity:	

Add to Cart



1950mm Brushed Nickel Sliding Shower Screen Rail

- Length: 1950mm
- Finish: Brushed Nickel
- Opening: Suits wall to wall openings of 1540mm to 1940mm
- Rail Dimensions: 30mm high x 10mm wide
- Pre-Drilled and ready to install with modular panels.
 Simply cut down ends to desired overall width.

\$ 121.00

Length

Finish

Quantity:



1950mm Brushed Brass/Gold Sliding Shower Screen Rail

- Length: 1950mmFinish: Brushed Brass/Gold
- Opening: Suits wall to wall openings of 1540mm to 1940mm
 Rail Dimensions: 30mm high x 10mm wide

 Pre-Drilled and ready to install with modular panels. Simply cut down ends to desired overall width.
\$ 157.00
Length
Finish
Quantity:



Polished Chrome Slimline Rail Wall Bracket

Polished Chrome Finish

Only required if using a 650mm modular Fixed Glass Panel

\$ 26.00

Finish

Quantity:



Matt Black Slimline Rail Wall Bracket Matt Black Finish Only required if using a 650mm modular Fixed Glass Panel \$ 28.00 Finish Quantity: Add to Cart



Brushed Nickel Slimline Rail Wall Bracket

Brushed Nickel Finish

Only required if using a 650mm modular Fixed Glass Panel
\$ 28.00
Finish
Quantity:
Add to Cart
Brushed Brass/Gold Slimline Rail Wall Bracket Brushed Brass/Gold Finish
Only required if using a 650mm modular Fixed Glass Panel
\$ 28.00

Finish	
Quantity:	
Add to Cart	
Polished Chrome 90° Bracket for Sliding Shower Screen Required when installing a sliding shower door with a glass return panel.	
\$ 23.00	
Finish	

Quantity:			
Add to Cart			
	1		
	-		
	90° Bracket for S		
\$ 26.00			
Finish			
Quantity:			
Add to Oo :			
Add to Cart			



Brushed Nickel 90° Bracket for Sliding Shower Screen

Required when installing a sliding shower door with a glass return panel.

\$ 30.00

Finish

Quantity:




Brushed Brass/Gold 90° Bracket for Sliding Shower Screen

Required when installing a sliding shower door with a glass return panel.

\$ 28.00

Finish

Quantity:



897mm x 2050mm Narrow Reed Radius to Right Corner

• Corner: 200mm Radius in Right Hand Corner

Width: 897mmHeight: 2050mmThickness: 10mmWeight: 46kg

• Allow a 3mm Gap between the wall and glass and a 3mm Gap between this panel and the door.

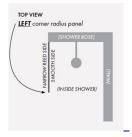
Installation Widths:

- 900mm when installing with a wall bracket
- 907-910mm when installing with 19mm U Channel
- 907-922mm when installing with 35mm U Channel

\$ 339.00

Size

Quantity:



897mm x 2050mm Narrow Reed Radius to Left Corner

• Corner: 200mm Radius in Left Hand Corner

Width: 897mmHeight: 2050mmThickness: 10mmWeight: 46kg

• Allow a 3mm Gap between the wall and glass and a 3mm Gap between this panel and the door.

Installation Widths:

- 900mm when installing with a wall bracket
- 907-910mm when installing with 19mm U Channel
- 907-922mm when installing with 35mm U Channel

\$	2	2	O	 n	n
AD.			3	 u	u

Size

Quantity:



997mm x 2050mm Narrow Reed Radius to Right Corner

Corner: 200mm Radius in Right Hand CornerWidth: 997mm

Width: 997mmHeight: 2050mmThickness: 10mmWeight: 51kg

• Allow a 3mm Gap between the wall and glass and a 3mm Gap between this panel and the door.

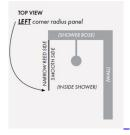
Installation Widths:

- 1000mm when installing with a wall bracket
- 1007-1010mm when installing with 19mm U Channel
- 1007-1022mm when installing with 35mm U Channel

\$ 383.00

Size

Quantity:



997mm x 2050mm Narrow Reed Radius to Left Corner

• Corner: 200mm Radius in Left Hand Corner

Width: 997mmHeight: 2050mmThickness: 10mmWeight: 51kg

• Allow a 3mm Gap between the wall and glass and a 3mm Gap between this panel and the door.

Installation Widths:

- 1000mm when installing with a wall bracket
- 1007-1010mm when installing with 19mm U Channel
- 1007-1022mm when installing with 35mm U Channel

ው	202	Δ
D	383	.UU

Size

Quantity:



1197mm x 2050mm Narrow Reed Radius to Right Corner

Corner: 200mm Radius in Right Hand CornerWidth: 1197mm

Width: 1197mmHeight: 2050mmThickness: 10mmWeight: 61kg

• Allow a 3mm Gap between the wall and glass and a 3mm Gap between this panel and the door.


Installation Widths:

- 1200mm when installing with a wall bracket
- 1207-1210mm when installing with 19mm U Channel
- 1207-1222mm when installing with 35mm U Channel

\$	560.00
----	--------

Size

Quantity:



1197mm x 2050mm Narrow Reed Radius to Left Corner

• Corner: 200mm Radius in Left Hand Corner

Width: 1197mmHeight: 2050mmThickness: 10mmWeight: 61kg

• Allow a 3mm Gap between the wall and glass and a 3mm Gap between this panel and the door.

Installation Widths:

- 1200mm when installing with a wall bracket
- 1207-1210mm when installing with 19mm U Channel
- 1207-1222mm when installing with 35mm U Channel

\$ 560.00		
Size		
Quantity:		
Add to Cart		



Wall Bracket - Chrome Plated - For Shower Screen

Used to fix Hinge and Return/Fixed panels to the wall.

3 Per Panel recommended

- Wall Bracket
- 3mm Gap between glass and wall
- Chrome Plated Finish
- Square Finish Edges
- Suitable for 8mm & 10mm Glass
- 2 x Compression/Friction screws
- No holes in glass required
- Made from solid brass
- 1 x Fixing screw and Clear Gaskets Provided

Silicon must be used along glass edge when friction brackets used

Some people also use these along the floor however we do not recommend this as the screw will break the waterproofing membrane, the whole glass weight will be positioned on the bracket rather then spread across the length of the sheet and the glass will be held 3mm off the floor.

\$ 8.00			
Fixing Method			
Finish			

Add to Cart

Quantity:



Wall Bracket - Matt Black - For Glass Shower Screen

Used to fix Hinge and Return/Fixed panels to the wall.

3 Per Panel recommended

- Wall Bracket
- 3mm Gap between glass and wall
- Matt Black Finish
- Square Finish Edges
- Suitable for 8mm & 10mm Glass
- 2 x Compression/Friction screws
- No holes in glass required
- Made from solid brass
- 1 x Fixing screw and Clear Gaskets Provided

Silicon must be used along glass edge when friction brackets used

Some people also use these along the floor however we do not recommend this as the screw will break the waterproofing membrane, the whole glass weight will be positioned on the bracket rather then spread across the length of the sheet and the glass will be held 3mm off the floor.

Fixing Method
Finish

\$ 10.65

Quantity:

Add to Cart



Wall Bracket - Brushed Brass / Gold - For Shower Screen

Used to fix Hinge and Return/Fixed panels to the wall.

3 Per Panel recommended

- Wall Bracket
- 3mm Gap between glass and wall
- Brushed Brass / Gold Finish
- Square Finish Edges
- Suitable for 8mm & 10mm Glass
- 2 x Compression/Friction screws
- No holes in glass required
- · Made from solid brass
- 1 x Fixing screw and Clear Gaskets Provided

Silicon must be used along glass edge when friction brackets used

Some people also use these along the floor however we do not recommend this as the screw will break the waterproofing membrane, the whole glass weight will be positioned on the bracket rather then spread across the length of the sheet and the glass will be held 3mm off the floor.

\$ 12.00

Fixing Method

Finish

Quantity:

Add to Cart



Matt White Glass Shower Screen Wall Bracket

Used to fix Hinge and Return/Fixed panels to the wall.

3 Per Panel recommended

- Wall Bracket
- 3mm Gap between glass and wall
- Matt White Finish
- Square Finish Edges
- Suitable for 8mm & 10mm Glass
- 2 x Compression/Friction screws
- No holes in glass required
- Made from solid brass
- 1 x Fixing screw and Clear Gaskets Provided

Silicon must be used along glass edge when friction brackets used

Some people also use these along the floor however we do not recommend this as the screw will break the waterproofing membrane, the whole glass weight will be positioned on the bracket rather then spread across the length of the sheet and the glass will be held 3mm off the floor.

\$ 12.00

Fixing Method

Finish

Quantity:

Add to Cart



Gunmetal Grey Glass Shower Screen Wall Bracket

Used to fix Hinge and Return/Fixed panels to the wall.

3 Per Panel recommended

- Wall Bracket
- 3mm Gap between glass and wall
- Gunmetal Grey Finish
- Square Finish Edges
- Suitable for 8mm & 10mm Glass
- 2 x Compression/Friction screws
- No holes in glass required
- Made from solid brass
- 1 x Fixing screw and Clear Gaskets Provided

Silicon must be used along glass edge when friction brackets used

Some people also use these along the floor however we do not recommend this as the screw will break the waterproofing membrane, the whole

lass weight will be positioned on the bracket rather then spread across the length of the sheet and the glass will be held 3mm off the floor.	
12.00	
ixing Method	
inish Carlos Car	
Quantity:	
add to Cart	



Brushed Nickel Glass Shower Screen Wall Bracket

Used to fix Hinge and Return/Fixed panels to the wall.

3 Per Panel recommended

- Wall Bracket
- 3mm Gap between glass and wall Brushed Nickel Finish

- Square Finish Edges
- Suitable for 8mm & 10mm Glass
- 2 x Compression/Friction screws
- No holes in glass required
- Made from solid brass
- 1 x Fixing screw and Clear Gaskets Provided

Silicon must be used along glass edge when friction brackets used

Some people also use these along the floor however we do not recommend this as the screw will break the waterproofing membrane, the whole glass weight will be positioned on the bracket rather then spread across the length of the sheet and the glass will be held 3mm off the floor.

\$12.00

Fixing Method

Finish

Quantity:



Offset Wall Bracket - Chrome Plated - For Shower Screen

Used to fix Hinge and Return/Fixed panels to the wall in a shower screen.

3 Per Panel recommended

These are easier to install then the hidden screw wall bracket. The screw can be marked and installed with the glass standing in place.

- · Offset Wall Bracket for Shower Screens
- Chrome Finish
- 3mm Gap between glass and wall
- · Square Finish Edges
- Suitable for 8mm & 10mm Glass
- 2 x Compression/Friction screws
- No holes in glass required
- Made from solid brass
- 1 x Fixing screw and Clear Gaskets Provided

Silicon must be used along glass edge when friction brackets used.

Some people also use these along the floor however we do not recommend this as the screw will break the waterproofing membrane, the whole class weight will be positioned on the bracket rather then spread across the length of the sheet and the class will be held 3mm off the floor.

glass weight will be positioned on the bracket rather then spread across the length of the sneet and the glass will be neid 3mm on the floor.
\$ 13.00
Fixing Method
Fixing Method
Finish
Quantity:
Add to Cart



Offset Wall Bracket - Matt Black - For Glass Shower Screen

Used to fix Hinge and Return/Fixed panels to the wall.

3 Per Panel recommended

These are easier to install then the hidden screw wall bracket. The screw can be marked and installed with the glass standing in place.

· Wall Bracket

Add to Cart

- Matt Black Finish
- 3mm Gap between glass and wall
- · Square Finish Edges
- Suitable for 8mm & 10mm Glass
- 2 x Compression/Friction screws
- No holes in glass required
- Made from solid brass
- 1 x Fixing screw and Clear Gaskets Provided

Silicon must be used along glass edge when friction brackets used

Silicon must be used along glass edge when friction brackets used.
Some people also use these along the floor however we do not recommend this as the screw will break the waterproofing membrane, the waterproofing membrane waterproofing waterproofing waterproofing waterproofing waterproofing waterproofing waterproofing waterproofing waterproofing wate
\$ 16.20
Fixing Method
Finish
Quantity:



Offset Wall Bracket - Brushed Brass / Gold - For Shower Screen

Used to fix Hinge and Return/Fixed panels to the wall in a shower screen.

3 Per Panel recommended

These are easier to install then the hidden screw wall bracket. The screw can be marked and installed with the glass standing in place.

- Offset Wall Bracket for Shower Screens
- Brushed Gold Finish
- 3mm Gap between glass and wall
- Square Finish Edges
- Suitable for 8mm & 10mm Glass
- 2 x Compression/Friction screws
- No holes in glass required
- Made from solid brass
- 1 x Fixing screw and Clear Gaskets Provided

Silicon must be used along glass edge when friction brackets used.

Some people also use these along the floor however we do not recommend this as the screw will break the waterproofing membrane, the whole glass weight will be positioned on the bracket rather then spread across the length of the sheet and the glass will be held 3mm off the floor.

\$ 17.00

Fixing Method

Finish

Quantity:

Add to Cart



Matt White Glass Shower Screen Offset Wall Bracket

Used to fix Hinge and Return/Fixed panels to the wall in a shower screen.

3 Per Panel recommended

These are easier to install then the hidden screw wall bracket. The screw can be marked and installed with the glass standing in place.

- Offset Wall Bracket for Shower Screens
- Matt White Finish
- 3mm Gap between glass and wall
- Square Finish Edges
- Suitable for 8mm & 10mm Glass
- 2 x Compression/Friction screws
- · No holes in glass required
- Made from solid brass
- 1 x Fixing screw and Clear Gaskets Provided

Silicon must be used along glass edge when friction brackets used.

Some people also use these along the floor however we do not recommend this as the screw will break the waterproofing membrane, the whole glass weight will be positioned on the bracket rather then spread across the length of the sheet and the glass will be held 3mm off the floor.

\$ 17.00

Fixing Method

Finish

Quantity:

Add to Cart



Gunmetal Grey Glass Shower Screen Offset Wall Bracket

Used to fix Hinge and Return/Fixed panels to the wall in a shower screen.

3 Per Panel recommended

These are easier to install then the hidden screw wall bracket. The screw can be marked and installed with the glass standing in place.

- · Offset Wall Bracket for Shower Screens
- Gunmetal Grey Finish
- 3mm Gap between glass and wall
- Square Finish Edges
- Suitable for 8mm & 10mm Glass
- 2 x Compression/Friction screws
- No holes in glass required
- Made from solid brass
- 1 x Fixing screw and Clear Gaskets Provided

Silicon must be used along glass edge when friction brackets used.

Some people also use these along the floor however we do not recommend this as the screw will break the waterproofing membrane, the whole glass weight will be positioned on the bracket rather then spread across the length of the sheet and the glass will be held 3mm off the floor.

\$ 17.00

Fixing Method

Finish

Quantity:

Add to Cart



Brushed Nickel Glass Shower Screen Offset Wall Bracket

Used to fix Hinge and Return/Fixed panels to the wall in a shower screen.

3 Per Panel recommended

These are easier to install then the hidden screw wall bracket. The screw can be marked and installed with the glass standing in place.

- Offset Wall Bracket for Shower Screens
- Brushed Nickel Finish
- 3mm Gap between glass and wall
- Square Finish Edges

- Suitable for 8mm & 10mm Glass
- 2 x Compression/Friction screws
- No holes in glass required
- Made from solid brass
- 1 x Fixing screw and Clear Gaskets Provided

Silicon must be used along glass edge when friction brackets used.

Some people also use these along the floor however we do not recommend this as the screw will break the waterproofing membrane, the whole glass weight will be positioned on the bracket rather then spread across the length of the sheet and the glass will be held 3mm off the floor.

\$ 17.00

Fixing Method

Finish

Quantity:



19mm Wide 2100mm Long Chrome Shower Screen Aluminium U Channel

- 19mm Slimline Anodised Aluminium Channel
- Adds 8mm to the overall glass width
- High Polished Chrome Look Finish
- Dry Glaze System No need for silicon in glass
- Suits 10mm Glass
- Consider using where the wall is out of square (up to 6mm) or where a slimline channel looks is desired
- Unique Aluminium extrusion has internal ribs which hold secure 2part Clear Glazing PVC
- Fast Installation
- U-Channel & 2 Part Glazing PVC Included

ው	40	^	^
ď	48.	u	U

Fixing Method

Finish

Quantity:



19mm Wide 2100mm long Matt Black Shower Screen Aluminium U Channel

- 19mm Slimline Anodised Aluminium Channel
- Adds 8mm to the overall glass width
- · Matt Black Finish
- Dry Glaze System No need for silicon in glass
- Suits 10mm Glass
- Consider using where the wall is out of square (up to 6mm) or where a slimline channel looks is desired
- Unique Aluminium extrusion has internal ribs which hold secure 2part Clear Glazing PVC
- Fast Installation
- U-Channel & 2 Part Glazing PVC Included

\$	53.	00
----	-----	----

Fixing Method

Finish

Quantity:



19mm Wide 2100mm Long Brushed Brass / Gold Shower Screen Aluminium U Channel

- 19mm Slimline Anodised Aluminium Channel
- Adds 8mm to the overall glass width
- Brushed Brass / Gold Finish
- Dry Glaze System No need for silicon in glass
- Suits 10mm Glass
- · Consider using where the wall is out of square (up to 6mm) or where a slimline channel looks is desired
- Unique Aluminium extrusion has internal ribs which hold secure 2part Clear Glazing PVC
- Fast Installation
- U-Channel & 2 Part Glazing PVC Included

Φ	F 2	വ	
π.	5 /.	w	

Fixing Method

Finish

Quantity:



Matt White Shower Screen Wall Channel - 19mm Deep 2100mm Long

- 19mm Slimline Aluminium Channel
- Adds 8mm to the overall glass width
- · Matt White Finish
- Dry Glaze System No need for silicon in glass
- Suits 10mm Glass
- Consider using where the wall is out of square (up to 6mm) or where a slimline channel looks is desired
- Unique Aluminium extrusion has internal ribs which hold secure 2part Clear Glazing PVC
- Fast Installation
- U-Channel & 2 Part Glazing PVC Included

Φ	52.	\cap
Φ	UZ.	υu

Fixing Method

Finish

Quantity:



19mm	Wide	Gunmetal	Grev	Glass	Shower	Screen	Wall	Channel

\$ 64.00

Fixing Method

Finish

Quantity:

Add to Cart



Brushed Nickel 19mm Deep 2100mm Long Shower Screen Wall Channel

- 19mm Slimline Aluminium Channel
- Adds 8mm to the overall glass width

- Matt White Finish
- Dry Glaze System No need for silicon in glass
- Suits 10mm Glass
- Consider using where the wall is out of square (up to 6mm) or where a slimline channel looks is desired
- Unique Aluminium extrusion has internal ribs which hold secure 2part Clear Glazing PVC
- Fast Installation
- U-Channel & 2 Part Glazing PVC Included

\$ 52.00		
Fixing Method		
Finish		
Quantity:		
Add to Cart		

35mm Deep 2100mm Long Chrome Shower Screen Aluminium U Channel

• 35mm Deep Anodised Aluminium Channel

- Adds 10mm to 25mm to the overall glass width
- High Polished Chrome Look Finish
- Dry Glaze System No need for silicon in glass
- Suits 10mm Glass
- Consider using where the wall is out of square (up to 15mm) or where a slimline channel looks is desired
 Unique Aluminium extrusion has internal ribs which hold secure 2part Clear Glazing PVC
- Fast Installation
- U-Channel & 2 Part Glazing PVC Included

\$ 56.00		
Fixing Method		
Finish		
Quantity:		
Add to Cart		
•		

35mm Wide 2100mm long Matt Black Shower Screen Aluminium U Channel

- 35mm Slimline Anodised Aluminium Channel
- Adds 8mm to the overall glass width
- · Matt Black Finish
- Dry Glaze System No need for silicon in glass
- Suits 10mm Glass
- Consider using where the wall is out of square (up to 6mm) or where a slimline channel looks is desired
- Unique Aluminium extrusion has internal ribs which hold secure 2part Clear Glazing PVC
- Fast Installation
- U-Channel & 2 Part Glazing PVC Included

\$ 65.00		
Fixing Method		
Finish		
Quantity:		



35mm Deep 2100mm Long Brushed Brass / Gold Shower Screen Aluminium U Channel

- 35mm Deep Anodised Aluminium Channel
- Adds 10mm to 25mm to the overall glass width
- Brushed Gold Finish
- Dry Glaze System No need for silicon in glass
- Suits 10mm Glass
- Consider using where the wall is out of square (up to 15mm) or where a slimline channel looks is desired
- Unique Aluminium extrusion has internal ribs which hold secure 2part Clear Glazing PVC
- Fast Installation
- U-Channel & 2 Part Glazing PVC Included

\$ 67.00		
Fixing Method		
Finish		
Quantity:		
Add to Cart		



Matt White Shower Screen Wall Channel - 35mm Deep 2100mm Long

- 35mm Deep Aluminium Channel
- Adds 10mm to 25mm to the overall glass width
- Matt White Finish
- Dry Glaze System No need for silicon in glass
- Suits 10mm Glass
- Consider using where the wall is out of square (up to 15mm) or where a slimline channel looks is desired
- Unique Aluminium extrusion has internal ribs which hold secure 2part Clear Glazing PVC
- Fast Installation
- U-Channel & 2 Part Glazing PVC Included

\$ 67.00			
Fixing Method			
geaea			
Finish			
FINISH			
0 "			
Quantity:			



35mm Wide Gunmetal Grey Glass Shower Screen Wall Channel

\$ 78.00

Fixing Method

Finish

Quantity:

Add to Cart



Brushed Nickel 35mm Deep 2100mm Long Shower Screen Wall Channel

- 35mm Deep Aluminium Channel
- Adds 10mm to 25mm to the overall glass width
- · Brushed Nickel Finish
- Dry Glaze System No need for silicon in glass
- · Suits 10mm Glass
- Consider using where the wall is out of square (up to 15mm) or where a slimline channel looks is desired
- Unique Aluminium extrusion has internal ribs which hold secure 2part Clear Glazing PVC
- Fast Installation
- U-Channel & 2 Part Glazing PVC Included

\$ 67.00

Fixing Method

Finish

Quantity:

Add to Cart



229(w)x2050(h)x10mm Glass Shower Screen Hinge Panel

Width: 229mmHeight: 2050mmThickness: 10mmWeight: 12kg

• Allow a 3mm Gap between the wall and glass and a 5mm Gap between this panel and the door.

When installed using Wall Brackets:

• When installed with a 600mm door in a corner configuration using a return panel the overall width will be 850mm

• When installed with a 600mm door between two wall the overall width will be 840mm

When installed using U Channel:


- When installed with a 600mm door in a corner configuration using a return panel the overall width will be 858mm
 When installed with a 600mm door between two wall the overall width will be 848mm

\$ 72.00

Size

Quantity:

Add to Cart



279(w)x2050(h)x10mm Glass Shower Screen Hinge Panel

• Width: 279mm • Height: 2050mm • Thickness: 10mm • Weight: 14kg

• Allow a 3mm Gap between the wall and glass and a 5mm Gap between this panel and the door.

When installed using Wall Brackets:

- When installed with a 600mm door in a corner configuration using a return panel the overall width will be 900mm
- When installed with a 600mm door between two wall the overall width will be 890mm

When installed using U Channel:


- When installed with a 600mm door in a corner configuration using a return panel the overall width will be 908mm
- When installed with a 600mm door between two wall the overall width will be 898mm

\$87.00

Size

Quantity:

Add to Cart



329(w)x2050(h)x10mm Glass Shower Screen Hinge Panel

Width: 329mmHeight: 2050mmThickness: 10mm

• Weight: 17kg

• Allow a 3mm Gap between the wall and glass and a 5mm Gap between this panel and the door.

When installed using Wall Brackets:

- · When installed with a 600mm door in a corner configuration using a return panel the overall width will be 950mm
- When installed with a 600mm door between two wall the overall width will be 940mm

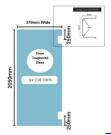
When installed using U Channel:

- When installed with a 600mm door in a corner configuration using a return panel the overall width will be 958mm
- When installed with a 600mm door between two wall the overall width will be 948mm

\$ 102.00

Size

Quantity:



Width: 379mmHeight: 2050mmThickness: 10mmWeight: 19kg

• Allow a 3mm Gap between the wall and glass and a 5mm Gap between this panel and the door.

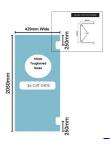
When installed using Wall Brackets:

- When installed with a 600mm door in a corner configuration using a return panel the overall width will be 1000mm
- When installed with a 600mm door between two wall the overall width will be 990mm

When installed using U Channel:

- When installed with a 600mm door in a corner configuration using a return panel the overall width will be 1008mm
- When installed with a 600mm door between two wall the overall width will be 998mm

\$ 118.00		
Size		
Quantity:		
Add to Cart		



Width: 429mmHeight: 2050mmThickness: 10mmWeight: 22kg

• Allow a 3mm Gap between the wall and glass and a 5mm Gap between this panel and the door.


When installed using Wall Brackets:

- When installed with a 600mm door in a corner configuration using a return panel the overall width will be 1050mm
- When installed with a 600mm door between two wall the overall width will be 1040mm

When installed using U Channel:

- When installed with a 600mm door in a corner configuration using a return panel the overall width will be 1058mm
- When installed with a 600mm door between two wall the overall width will be 1048mm

\$ 134.00			
Size			
Quantity:			



Width: 479mmHeight: 2050mm • Thickness: 10mm • Weight: 24kg


• Allow a 3mm Gap between the wall and glass and a 5mm Gap between this panel and the door.

When installed using Wall Brackets:

- When installed with a 600mm door in a corner configuration using a return panel the overall width will be 1100mm
- When installed with a 600mm door between two wall the overall width will be 1090mm

When installed using U Channel:

 When installed with a 600mm door in a corner configuration using a return panel the overall width will be 1108mm When installed with a 600mm door between two wall the overall width will be 1098mm
\$ 149.00
Size
Quantity:
Add to Cart



Width: 529mmHeight: 2050mmThickness: 10mmWeight: 27kg

• Allow a 3mm Gap between the wall and glass and a 5mm Gap between this panel and the door.

When installed using Wall Brackets:

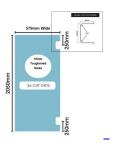
- When installed with a 600mm door in a corner configuration using a return panel the overall width will be 1150mm
- When installed with a 600mm door between two wall the overall width will be 1140mm

When installed using U Channel:

- When installed with a 600mm door in a corner configuration using a return panel the overall width will be 1158mm
- When installed with a 600mm door between two wall the overall width will be 1148mm

\$ 166.00
Size

Quantity:



579(w)x2050(h)x10mm Glass Shower Screen Hinge Panel

Width: 579mmHeight: 2050mmThickness: 10mm

• Weight: 30kg

• Allow a 3mm Gap between the wall and glass and a 5mm Gap between this panel and the door.

When installed using Wall Brackets:

- When installed with a 600mm door in a corner configuration using a return panel the overall width will be 1200mm
- When installed with a 600mm door between two wall the overall width will be 1190mm

When installed using U Channel:

- When installed with a 600mm door in a corner configuration using a return panel the overall width will be 1208mm
- When installed with a 600mm door between two wall the overall width will be 1198mm

\$ 181.00

Size

Quantity:



Coming Soon Bright Silver Core Hole Spigot with Dress Ring

- High-technology insulated pool fencing spigot
- Electrical Insulation Tested
- Durable polymer insulating barrier precisely formed over premium SS2205 stainless steel
- 47mm front profile
- Tapered, anti-toe-hold top design
- Compatible with frameless glass 12mm toughened panels

Colour

Dress Ring (highly recommended)

93mm Extender (select yes if extra embedment is required)

Quantity:

Page 1 of 14

- StartPrev

- 1 2 3 4 5 6 7 8 9 10 Next End

Glass Panels



Glass Spigots



Glass Top Rails



Stainless Glass Posts



Glass Standoffs



Stainless Glass Clamps



Shower Screen Hardware



Glass Fence Gate Hardware



Glass Fence Bracing Clamps



Pool Fence Accessories



Sort by

Results 1 - 60 of 752

Page 1 of 13

- Start

- Prev
 1
 2
 3
 4
 5
 6
 7
 8
 9
 10
 Next
 End



Coming Soon Bright Silver Core Hole Spigot with Dress Ring and Extender

- High-technology insulated pool fencing spigot
- Electrical Insulation Tested
- Durable polymer insulating barrier precisely formed over premium SS2205 stainless steel
- 47mm front profile
- Tapered, anti-toe-hold top design
- Compatible with frameless glass 12mm toughened panels

ΛI	

Dress Ring (highly recommended)

93mm Extender (select yes if extra embedment is required)

Quantity:

Add to Cart



Coming Soon Coming Soon Bright Silver Core Hole Spigot

- High-technology insulated pool fencing spigot
- Electrical Insulation Tested
- Durable polymer insulating barrier precisely formed over premium SS2205 stainless steel
- 47mm front profile
- Tapered, anti-toe-hold top design
- Compatible with frameless glass 12mm toughened panels

\sim	_	11
	Oι	

Dress Ring (highly recommended)

93mm Extender (select yes if extra embedment is required)

Quantity:

Add to Cart



Bright Silver Core Hole Spigot with Extender

- High-technology insulated pool fencing spigot
- Electrical Insulation Tested
- Durable polymer insulating barrier precisely formed over premium SS2205 stainless steel
- 47mm front profile

- Tapered, anti-toe-hold top design
- Compatible with frameless glass 12mm toughened panels

Colour

Dress Ring (highly recommended)

93mm Extender (select yes if extra embedment is required)

Quantity:

Add to Cart



Matt Black Core Hole Spigot with Dress Ring

- Matt Black Finish
- High-technology insulated pool fencing spigot
- Electrical Insulation Tested
- Durable polymer insulating barrier precisely formed over premium SS2205 stainless steel
- 47mm front profile
- Tapered, anti-toe-hold top design
- Compatible with frameless glass 12mm toughened panels
- Includes a 105x109mm Dress Ring to cover installation grout

\$ 74.00

Colour

Dress Ring (highly recommended)

93mm Extender (select yes if extra embedment is required)

Quantity:

Add to Cart



Matt Black Core Hole Spigot with Dress Ring and Extender

- Matt Black Finish
- High-technology insulated pool fencing spigot
- Electrical Insulation Tested
- Durable polymer insulating barrier precisely formed over premium SS2205 stainless steel
- 47mm front profile
- Tapered, anti-toe-hold top design
- Compatible with frameless glass 12mm toughened panels

- Includes a 105x109mm Dress Ring to cover installation grout
- Includes a 93mm Extender that bolts to the bottom of the spigot for extra embedment if required

\$ 100.00

Colour

Dress Ring (highly recommended)

93mm Extender (select yes if extra embedment is required)

Quantity:

Add to Cart



Matt Black Core Hole Spigot

- Matt Black Finish
- High-technology insulated pool fencing spigot
- Electrical Insulation Tested
- Durable polymer insulating barrier precisely formed over premium SS2205 stainless steel
- 47mm front profile
- Tapered, anti-toe-hold top design

Compatible with frameless glass 12mm toughened panels
\$ 71.00
Colour
Dress Ring (highly recommended)
93mm Extender (select yes if extra embedment is required)
Quantity:
Quantity.
Addition Court
Add to Cart
Matt Black Core Hole Spigot with Extender

- Matt Black Finish
 High-technology insulated pool fencing spigot
 Electrical Insulation Tested
 Durable polymer insulating barrier precisely formed over premium SS2205 stainless steel
- 47mm front profile

- Tapered, anti-toe-hold top design
- Compatible with frameless glass 12mm toughened panels
- Includes a 93mm Extender that bolts to the bottom of the spigot for extra embedment if required

\$ 97.00

Colour

Dress Ring (highly recommended)

93mm Extender (select yes if extra embedment is required)

Quantity:

Add to Cart



Coming Soon Matt White Core Hole Spigot with Dress Ring

• High-technology insulated pool fencing spigot

- Electrical Insulation Tested
- Durable polymer insulating barrier precisely formed over premium SS2205 stainless steel
- 47mm front profile
- Tapered, anti-toe-hold top design
- Compatible with frameless glass 12mm toughened panels

Colour

Dress Ring (highly recommended)

93mm Extender (select yes if extra embedment is required)

Quantity:

Add to Cart



Coming Soon Matt White Core Hole Spigot with Dress Ring and Extender

- High-technology insulated pool fencing spigot
- Electrical Insulation Tested
- Durable polymer insulating barrier precisely formed over premium SS2205 stainless steel
- 47mm front profile
- Tapered, anti-toe-hold top design

• Compatible with frameless glass 12mm toughened panels

Colour

Dress Ring (highly recommended)

93mm Extender (select yes if extra embedment is required)

Quantity:

Add to Cart



Coming Soon Matt White Core Hole Spigot

- High-technology insulated pool fencing spigot Electrical Insulation Tested
- Durable polymer insulating barrier precisely formed over premium SS2205 stainless steel
- 47mm front profile
- Tapered, anti-toe-hold top design
- Compatible with frameless glass 12mm toughened panels

Colour

Dress Ring (highly recommended)

93mm Extender (select yes if extra embedment is required)

Quantity:

Add to Cart



Coming Soon Matt White Core Hole Spigot with Extender

- High-technology insulated pool fencing spigot
- Electrical Insulation Tested
- Durable polymer insulating barrier precisely formed over premium SS2205 stainless steel
- 47mm front profile
- Tapered, anti-toe-hold top design
- Compatible with frameless glass 12mm toughened panels

Colour	
Dress Ring (highly recommended)	
93mm Extender (select yes if extra embedment is required)	
Quantity:	
Add to Cart	



Coming Soon Silver Gloss Base Plate Spigot with Cover

- High-technology insulated pool fencing spigot
- Electrical Insulation Tested
- Durable polymer insulating barrier precisely formed over premium SS2205 stainless steel
- 47mm front profile
- Tapered, anti-toe-hold top design
- Compatible with frameless glass 12mm toughened panels

Colour

Cover Plate (highly recommended)

Fasteners	
Quantity:	
Add to Cart	
Coming Soon Matt White Base Plate Spigot High-technology insulated pool fencing spigot Electrical Insulation Tested Durable polymer insulating barrier precisely formed over premium SS2205 stainless steel 47mm front profile Tapered, anti-toe-hold top design Compatible with frameless glass 12mm toughened panels	

Colour

Cover Plate (highly recommended)

Fasteners

Quantity:
Add to Cart
Coming Soon Matt White Base Plate Spigot with Cover and Screws
 High-technology insulated pool fencing spigot Electrical Insulation Tested Durable polymer insulating barrier precisely formed over premium SS2205 stainless steel
 47mm front profile Tapered, anti-toe-hold top design Compatible with frameless glass 12mm toughened panels
oonpallo nii namotoo gaas i_imi toagiishoo paroo
Colour
Cover Plate (highly recommended)
Fasteners
Quantity:

Add to Cart



Coming Soon Matt White Base Plate Spigot with Cover

- High-technology insulated pool fencing spigotElectrical Insulation Tested
- Durable polymer insulating barrier precisely formed over premium SS2205 stainless steel
- 47mm front profile

Add to Cart

- Tapered, anti-toe-hold top design
 Compatible with frameless glass 12mm toughened panels

Colour		
Cover Plate (highly recommended)		
Fasteners		
Quantity:		



Matt Black Base Plate Spigot with Screws

- Matt Black Finish
- High-technology insulated pool fencing spigot
 Electrical Insulation Tested

 Durable polymer insulating barrier precisely formed over premium \$\$2205 stainless steel 47mm front profile Tapered, anti-toe-hold top design Compatible with frameless glass 12mm toughened panels
Includes a 93mm Extender that bolts to the bottom of the spigot for extra embedment if required
\$ 00 00
\$ 90.00
Colour
Cover Plate (highly recommended)
Fasteners
Quantity:
Add to Cart



Matt Black Base Plate Spigot

- Matt Black Finish

 High-technology insulated pool fencing spigot Electrical Insulation Tested Durable polymer insulating barrier precisely formed over premium SS2205 stainless stee 47mm front profile Tapered, anti-toe-hold top design Compatible with frameless glass 12mm toughened panels
\$ 80.00
Colour
Cover Plate (highly recommended)
Fasteners
Quantity:
Add to Cart



Matt Black Base Plate Spigots with Cover and Screws

- Matt Black Finish
- High-technology insulated pool fencing spigot
- Electrical Insulation Tested
- Durable polymer insulating barrier precisely formed over premium SS2205 stainless steel
- 47mm front profile

Add to Cart

- Tapered, anti-toe-hold top design
- Compatible with frameless glass 12mm toughened panels

 Includes a 105x109mm Dress Ring to cover installation grout Includes a 93mm Extender that bolts to the bottom of the spigot for extra embedment if required
\$ 94.00
Colour
Cover Plate (highly recommended)
Fasteners
Quantity:

84 / 127



Matt Black Base Plate Spigot with Cover

- Matt Black Finish
- High-technology insulated pool fencing spigot
 Electrical Insulation Tested
- Durable polymer insulating barrier precisely formed over premium SS2205 stainless steel
- 47mm front profile

Add to Cart

Tapered, anti-toe-hold top design
Compatible with frameless glass 12mm toughened panels
 Includes a 105x109mm Dress Ring to cover installation grout
\$ 84.00
Colour
Cover Plate (highly recommended)
Fasteners
1 asteriors
Quantity:



Coming Soon Silver Gloss Base Plate Spigot with Screws

- High-technology insulated pool fencing spigotElectrical Insulation Tested
- Durable polymer insulating barrier precisely formed over premium SS2205 stainless steel
- 47mm front profile
- Tapered, anti-toe-hold top design
- Compatible with frameless glass 12mm toughened panels

Colour
Cover Plate (highly recommended)
Fasteners
Quantity:
Add to Cart



Coming Soon Silver Gloss Base Plate Spigot

- High-technology insulated pool fencing spigotElectrical Insulation Tested
- Durable polymer insulating barrier precisely formed over premium SS2205 stainless steel
- 47mm front profile
- Tapered, anti-toe-hold top design
- Compatible with frameless glass 12mm toughened panels

Colour		
Cover Plate (highly recommended)		
Fasteners		
Quantity:		
Add to Cart		



Coming Soon Silver Glass Base Plate Spigot with Cover and Screws

- High-technology insulated pool fencing spigot
- Electrical Insulation Tested
- Durable polymer insulating barrier precisely formed over premium SS2205 stainless steel
- 47mm front profile
- Tapered, anti-toe-hold top design
- Compatible with frameless glass 12mm toughened panels

Colour
Cover Plate (highly recommended)
Fasteners
Quantity:
Add to Cart
, ad to Guit

Coming Soon Matt White Base Plate Spigot with Screws

• High-technology insulated pool fencing spigot

- Electrical Insulation Tested
- Durable polymer insulating barrier precisely formed over premium SS2205 stainless steel
- 47mm front profile
- Tapered, anti-toe-hold top design
- Compatible with frameless glass 12mm toughened panels

Colour
Cover Plate (highly recommended)
Fasteners
Quantity:
Add to Cart



Coming Soon Silver Gloss Base Plate Spigot with Cover and Threaded Rods

- High-technology insulated pool fencing spigot
- Electrical Insulation Tested
- Durable polymer insulating barrier precisely formed over premium SS2205 stainless steel
- 47mm front profile
- Tapered, anti-toe-hold top design
- Compatible with frameless glass 12mm toughened panels

Colour
Cover Plate (highly recommended)
Fasteners

Add to Cart

Quantity:



Coming Soon Silver Gloss Base Plate Spigot and Threaded Rods

- High-technology insulated pool fencing spigot
- Electrical Insulation Tested
- Durable polymer insulating barrier precisely formed over premium SS2205 stainless steel
- 47mm front profile
- Tapered, anti-toe-hold top design
- Compatible with frameless glass 12mm toughened panels



Matt Black Base Plate Spigot with Cover and Threaded Rods

- High-technology insulated pool fencing spigotElectrical Insulation Tested
- Durable polymer insulating barrier precisely formed over premium SS2205 stainless steel
 47mm front profile

- Tapered, anti-toe-hold top design
 Compatible with frameless glass 12mm toughened panels

\$ 93.00

Colour
Cover Plate (highly recommended)
Fasteners
Quantity:

Add to Cart



Matt Black Base Plate Spigots with Threaded Rods

- High-technology insulated pool fencing spigot
- Electrical Insulation Tested
 Durable polymer insulating barrier precisely formed over premium SS2205 stainless steel
- 47mm front profile
- Tapered, anti-toe-hold top design
- Compatible with frameless glass 12mm toughened panels

\$83.00

Cover Plate (highly recommended)

Fasteners

Colour
Cover Plate (highly recommended)
Fasteners
Quantity:
Add to Cart
Coming Soon Matt White Base Plate Spigot with Cover and Threaded Rods
High-technology insulated pool fencing spigot
 Electrical Insulation Tested Durable polymer insulating barrier precisely formed over premium SS2205 stainless steel
 47mm front profile Tapered, anti-toe-hold top design
Compatible with frameless glass 12mm toughened panels
Colour

Quantity:
Add to Cart
Coming Soon Matt White Base Plate Spigots with Threaded Rods • High-technology insulated pool fencing spigot
 Electrical Insulation Tested Durable polymer insulating barrier precisely formed over premium SS2205 stainless steel
 47mm front profile Tapered, anti-toe-hold top design Compatible with frameless glass 12mm toughened panels
Colour
Cover Plate (highly recommended) Fasteners
Quantity:

Add to Cart



Silver Polystainless Non-Conductive Core Hole Spigot with Dress Ring

- Silver Core Hole Spigot and Dress Ring
- No electrician required for earthing save time and money!
 NATA tested in accordance with Australian Standards (AS1926.1 Safety Barriers for Pools)
- Made from ultra-robust, UV stabilised reinforced composite material giving a stainless steel feel and appearance (patented product)
- Composite construction surface will not rust or corrode
- Suits 12mm thick glass panels
- · Designed for core drill installations
- Recessed friction plate for ease of install

\$ 152.00

Colour

Dress Ring

Quantity:

Add to Cart



Silver Polystainless Non-Conductive Core Hole Spigot

- Silver Core Hole Spigot
- No electrician required for earthing save time and money!
- NATA tested in accordance with Australian Standards (AS1926.1 Safety Barriers for Pools)
- Made from ultra-robust, UV stabilised reinforced composite material giving a stainless steel feel and appearance (patented product)
- Composite construction surface will not rust or corrode
- Suits 12mm thick glass panels
- Designed for core drill installations
- Recessed friction plate for ease of install

\$ 148.00

Colour
Dress Ring

Quantity:

Add to Cart



Black Silver Polystainless Non-Conductive Core Hole Spigot with Dress Ring

- Black Spigot and Dress Ring
- No electrician required for earthing save time and money!
- NATA tested in accordance with Australian Standards (AS1926.1 Safety Barriers for Pools)
- Made from ultra-robust, UV stabilised reinforced composite material giving a stainless steel feel and appearance (patented product)
- Composite construction surface will not rust or corrode
- Suits 12mm thick glass panels
- Designed for core drill installations
- Recessed friction plate for ease of install

\$ 152.00			
Colour			
Dress Ring			
Quantity:			
Add to Cart			



Black Silver Polystainless Non-Conductive Core Hole Spigot

- Black Core Hole Spigot
- No electrician required for earthing save time and money!
 NATA tested in accordance with Australian Standards (AS1926.1 Safety Barriers for Pools)
- Made from ultra-robust, UV stabilised reinforced composite material giving a stainless steel feel and appearance (patented product)
- Composite construction surface will not rust or corrode
- Suits 12mm thick glass panelsDesigned for core drill installations
- Recessed friction plate for ease of install

\$ 148.00			
Colour			
Dress Ring			
Quantity:			
Add to Cart			



Silver Polystainless Non-Conductive Base Plate Spigot with Cover Plate

- Silver Base Plate Spigot with Cover Plate
- No electrician required for earthing save time and money!
- NATA tested in accordance with Australian Standards (AS1926.1 Safety Barriers for Pools)
- Made from ultra-robust, UV stabilised reinforced composite material giving a stainless steel feel and appearance (patented product)
- Composite construction surface will not rust or corrode
- Suits 12mm thick glass panels
- Designed for base plated installations
- Recessed friction plate for ease of install

\$ 153.00			
Colour Cover Plate			
Quantity:			
Add to Cart			



Silver Polystainless Non-Conductive Base Plate Spigot

- Silver Base Plate Spigot
 No electrician required for earthing save time and money!
 NATA tested in accordance with Australian Standards (AS1926.1 Safety Barriers for Pools)
- Made from ultra-robust, UV stabilised reinforced composite material giving a stainless steel feel and appearance (patented product)
- Composite construction surface will not rust or corrode
 Suits 12mm thick glass panels

 Designed for base plated installations Recessed friction plate for ease of install
148.00
olour
over Plate
duantity:
dd to Cart



Black Polystainless Non-Conductive Base Plate Spigot with Cover Plate

- Black Base Plate Spigot with Cover Plate
- No electrician required for earthing save time and money!
- NATA tested in accordance with Australian Standards (AS1926.1 Safety Barriers for Pools)
- Made from ultra-robust, UV stabilised reinforced composite material giving a stainless steel feel and appearance (patented product)
- Composite construction surface will not rust or corrode
- Suits 12mm thick glass panels
- Designed for base plated installations
- Recessed friction plate for ease of install

\$ 153.00		
Colour		
Cover Plate		
Quantity:		
Add to Cart		



Black Polystainless Non-Conductive Base Plate Spigot

- Black Base Plate Spigot
 No electrician required for earthing save time and money!
 NATA tested in accordance with Australian Standards (AS1926.1 Safety Barriers for Pools)
- Made from ultra-robust, UV stabilised reinforced composite material giving a stainless steel feel and appearance (patented product)
- Composite construction surface will not rust or corrode
 Suits 12mm thick glass panels
- Designed for base plated installations
- Recessed friction plate for ease of install

\$ 148.00			
Colour Cover Plate			
Quantity:			
Add to Cart			



Polished Square Base Plate Spigot With Silver Gloss Insulator

Stainless Steel Square Base Plate Spigot plus a thermoplastic non-conductive insulating sleve that fits over the top.

Cover Specifications

- Made from ASA thermoplastic excellent weather & chemical resistance and high impact strength
- Non-conductive material
- Includes 1x vertical spigot stem & 2-part domical cover
- Also includes 2x caps which fit into friction grub screw holes
- Firstly install vertical stem to spigot. Fix off base plate with countersunk fixings to substrate. Install the 2 part domical cover.
- Can be retro fitted to existing base plate Madrid spigots
- · Specialty designed top section prevents chance of pulling insulating cover away from spigot and base plate

Select to colour match the spigot to the cover if you plan on removing the cover at a later date.

You will not need to earth your spigot if you use this product.

product.	
\$ 68.00	
Colour	
Colour Match Spigot	
Quantity:	
Add to Cart	



Polished Square Base Plate Spigot With Silver Gloss Insulator

Stainless Steel Square Base Plate Spigot plus a thermoplastic non-conductive insulating sleve that fits over the top.

Cover Specifications

- Made from ASA thermoplastic excellent weather & chemical resistance and high impact strength
- Non-conductive material
- Includes 1x vertical spigot stem & 2-part domical cover
- Also includes 2x caps which fit into friction grub screw holes
- Firstly install vertical stem to spigot. Fix off base plate with countersunk fixings to substrate. Install the 2 part domical cover.
- Can be retro fitted to existing base plate Madrid spigots
- Specialty designed top section prevents chance of pulling insulating cover away from spigot and base plate

Select to colour match the spigot to the cover if you plan on removing the cover at a later date.

You will not need to earth your spigot if you use this product.
\$ 68.00
2-law
Colour Colour Match Spigot
Quantity:

Add to Cart



Black Square Base Plate Spigot With Black Insulator

Stainless Steel Square Base Plate Spigot plus a thermoplastic non-conductive insulating sleve that fits over the top.

Cover Specifications

- Made from ASA thermoplastic excellent weather & chemical resistance and high impact strength
- Non-conductive material
- Includes 1x vertical spigot stem & 2-part domical cover
- Also includes 2x caps which fit into friction grub screw holes
- Firstly install vertical stem to spigot. Fix off base plate with countersunk fixings to substrate. Install the 2 part domical cover.
- Can be retro fitted to existing base plate Madrid spigots
- · Specialty designed top section prevents chance of pulling insulating cover away from spigot and base plate

Select to colour match the spigot to the cover if you plan on removing the cover at a later date.

You will not need to earth your spigot if you use this product.

\$74.00

Colour

Colour Match Spigot

Quantity:

Add to Cart



Polished Square Base Plate Spigot With Black Insulator

Stainless Steel Square Base Plate Spigot plus a thermoplastic non-conductive insulating sleve that fits over the top.

Cover Specifications

- Made from ASA thermoplastic excellent weather & chemical resistance and high impact strength
- · Non-conductive material
- Includes 1x vertical spigot stem & 2-part domical cover
- Also includes 2x caps which fit into friction grub screw holes
- Firstly install vertical stem to spigot. Fix off base plate with countersunk fixings to substrate. Install the 2 part domical cover.
- Can be retro fitted to existing base plate Madrid spigots
- · Specialty designed top section prevents chance of pulling insulating cover away from spigot and base plate

Select to colour match the spigot to the cover if you plan on removing the cover at a later date.

You will not need to earth your spigot if you use this product.

\$ 68.00

Colour
Colour Match Spigot
Quantity:
Add to Cart

White Square Base Plate Spigot With White Insulator

Stainless Steel Square Base Plate Spigot plus a thermoplastic non-conductive insulating sleve that fits over the top.

Cover Specifications

- Made from ASA thermoplastic excellent weather & chemical resistance and high impact strength
- Non-conductive material
- Includes 1x vertical spigot stem & 2-part domical cover
- Also includes 2x caps which fit into friction grub screw holes
- Firstly install vertical stem to spigot. Fix off base plate with countersunk fixings to substrate. Install the 2 part domical cover.
- Can be retro fitted to existing base plate Madrid spigots
- · Specialty designed top section prevents chance of pulling insulating cover away from spigot and base plate

Select to colour match the spigot to the cover if you plan on removing the cover at a later date.

You will not need to earth your spigot if you use this product.

\$81.00

(j	0	ı	C	l	J	l

Colour Match Spigot

Quantity:

Add to Cart



Polished Square Base Plate Spigot With White Insulator

Stainless Steel Square Base Plate Spigot plus a thermoplastic non-conductive insulating sleve that fits over the top.

Cover Specifications

- Made from ASA thermoplastic excellent weather & chemical resistance and high impact strength
- · Non-conductive material
- Includes 1x vertical spigot stem & 2-part domical cover
- Also includes 2x caps which fit into friction grub screw holes
- Firstly install vertical stem to spigot. Fix off base plate with countersunk fixings to substrate. Install the 2 part domical cover.
- · Can be retro fitted to existing base plate Madrid spigots
- Specialty designed top section prevents chance of pulling insulating cover away from spigot and base plate

Select to colour match the spigot to the cover if you plan on removing the cover at a later date.

You will not need to earth your spigot if you use this product.

\$ 68.00		
Colour		
Colour Match Spigot		
Quantity:		
Add to Cart		

Polished Stainless Polaris 125 Series Glass/Glass Hinges

- 2205 grade stainless steelSelf closing pool fence compliant safety hinge
- Tested to cycle count Australian Standards requirements
- Adjustable closing speed with European dampeners providing a soft close action
- Cone cap incorporated on bottom hinge for anti-toe hold
- Suits 10 or 12mm thick glass gates (max 45kg)

\$ 345.00

Finish

Quantity:

Add to Cart



Satin Stainless Polaris 125 Series Glass/Glass Hinges

- 2205 grade stainless steelSelf closing pool fence compliant safety hinge
- Tested to cycle count Australian Standards requirements
- Adjustable closing speed with European dampeners providing a soft close action
- Cone cap incorporated on bottom hinge for anti-toe hold
- Suits 10 or 12mm thick glass gates (max 45kg)

\$ 345.00

Finish

Add to Cart



Matt Black Polaris 125 Series Glass/Glass Hinges

- 2205 grade stainless steel
- Self closing pool fence compliant safety hinge
 Tested to cycle count Australian Standards requirements
- Adjustable closing speed with European dampeners providing a soft close action
- Cone cap incorporated on bottom hinge for anti-toe hold
- Suits 10 or 12mm thick glass gates (max 45kg)

\$ 363.00

Finish

Quantity:
Add to Cart
 Matt White Polaris 125 Series Glass/Glass Hinges 2205 grade stainless steel Self closing pool fence compliant safety hinge Tested to cycle count Australian Standards requirements Adjustable closing speed with European dampeners providing a soft close action Cone cap incorporated on bottom hinge for anti-toe hold Suits 10 or 12mm thick glass gates (max 45kg)
\$ 363.00
Finish
Quantity:

Add to Cart



Polished Stainless Polaris 125 Series Glass/Wall Hinges

- Polished Stainless Steel Finish
- 2205 grade stainless steel
- 4x fixing holes to wall/post
- Self closing pool fence compliant safety hinge
- Tested to cycle count Australian Standards requirements
- Adjustable closing speed with European dampeners providing a soft close action
- Polymer cone cap supplied and can be fitted on bottom hinge for anti-toe hold
- Suits 10 or 12mm thick glass gates (max 45kg)
- Easy gate installation: firstly, fit hinges to gate and place gate in proposed position. Once in correct position, screw off to wall/post through 2 x outer holes. Then open the gate and screw off through 2 x inner holes.

Select to add a post adapter if you are using a 50mm round or 50x50 Square post.

Note: You will need to use a Deluxe Soft Close Glass to Wall Gate Panel with these hinges. The cut out in the glass needs to match the cut out specified for these hinges.

\$ 345.00

Finish

Post Adapter

Add to Cart



Satin Stainless Polaris 125 Series Glass/Wall Hinges

- Satin finish Stainless Steel Finish
- 2205 grade stainless steel
- 4x fixing holes to wall/post
- Self closing pool fence compliant safety hinge
- Tested to cycle count Australian Standards requirements
- Adjustable closing speed with European dampeners providing a soft close action
- Polymer cone cap supplied and can be fitted on bottom hinge for anti-toe hold
- Suits 10 or 12mm thick glass gates (max 45kg)
- Easy gate installation: firstly, fit hinges to gate and place gate in proposed position. Once in correct position, screw off to wall/post through 2 x outer holes. Then open the gate and screw off through 2 x inner holes.

Select to add a post adapter if you are using a 50mm round or 50x50 Square post.

Note: You will need to use a Deluxe Soft Close Glass to Wall Gate Panel with these hinges. The cut out in the glass needs to match the cut out specified for these hinges.

\$ 345.00

Finish
Post Adapter
Quantity:
Add to Cart



Matt Black Polaris 125 Series Glass/Wall Hinges

- Matt Black Finish
- 2205 grade stainless steel
- 4x fixing holes to wall/post
- Self closing pool fence compliant safety hinge
- Tested to cycle count Australian Standards requirements
- Adjustable closing speed with European dampeners providing a soft close action
- Polymer cone cap supplied and can be fitted on bottom hinge for anti-toe hold
- Suits 10 or 12mm thick glass gates (max 45kg)
- Easy gate installation: firstly, fit hinges to gate and place gate in proposed position. Once in correct position, screw off to wall/post through 2 x outer holes. Then open the gate and screw off through 2 x inner holes.

Select to add a post adapter if you are using a 50mm round or 50x50 Square post.

Note: You will need to use a Deluxe Soft Close Glass to Wall Gate Panel with these hinges. The cut out in the glass needs to match the cut out specified for these hinges.

\$ 363.00

Finish Post Adapte
Quantity:
Add to Cart



Matt White Polaris 125 Series Glass/Wall Hinges

- Matt White Finish
- 2205 grade stainless steel
- 4x fixing holes to wall/post
- Self closing pool fence compliant safety hinge
- Tested to cycle count Australian Standards requirements
- Adjustable closing speed with European dampeners providing a soft close action
- Polymer cone cap supplied and can be fitted on bottom hinge for anti-toe hold
- Suits 10 or 12mm thick glass gates (max 45kg)
- Easy gate installation: firstly, fit hinges to gate and place gate in proposed position. Once in correct position, screw off to wall/post through 2 x outer holes. Then open the gate and screw off through 2 x inner holes.

Select to add a post adapter if you are using a 50mm round or 50x50 Square post.

\$ 363.00		
Finish		
Post Adapter		
Quantity:		
Add to Cart		

Polished Stainless Polaris 125 Series Glass/Wall Hinges with Round Post Adapter Plate

Includes Hinges + 50mm Round Post Adapter

- Polished Stainless Steel Finish
- 2205 grade stainless steel
- 4x fixing holes to wall/post
- Self closing pool fence compliant safety hinge
- Tested to cycle count Australian Standards requirements
- Adjustable closing speed with European dampeners providing a soft close action
- Polymer cone cap supplied and can be fitted on bottom hinge for anti-toe hold
- Suits 10 or 12mm thick glass gates (max 45kg)
- Easy gate installation: firstly, fit hinges to gate and place gate in proposed position. Once in correct position, screw off to wall/post through 2 x outer holes. Then open the gate and screw off through 2 x inner holes.

Note: You will need to use a Deluxe Soft Close Glass to Wall Gate Panel with these hinges. The cut out in the glass needs to match the cut out specified for these hinges.

\$ 368.00		
Finish		
Post Adapter		
Quantity:		
Add to Cart		

Satin Stainless Polaris 125 Series Glass/Wall Hinges with Round Post Adapter Plate

Includes Hinges + 50mm Round Post Adapter

- Satin Stainless Steel Finish
- 2205 grade stainless steel
- 4x fixing holes to wall/post

- Self closing pool fence compliant safety hinge
- Tested to cycle count Australian Standards requirements
- Adjustable closing speed with European dampeners providing a soft close action
- Polymer cone cap supplied and can be fitted on bottom hinge for anti-toe hold
- Suits 10 or 12mm thick glass gates (max 45kg)
- Easy gate installation: firstly, fit hinges to gate and place gate in proposed position. Once in correct position, screw off to wall/post through 2 x outer holes. Then open the gate and screw off through 2 x inner holes.

_		
\$ 368.00		
Finish Post Adapter		
Quantity:		
Add to Cart		

Matt Black Polaris 125 Series Glass/Wall Hinges with Round Post Adapter Plate

Includes Hinges + 50mm Round Post Adapter

- · Matt Black Finish
- 2205 grade stainless steel
- 4x fixing holes to wall/post
- Self closing pool fence compliant safety hinge
- Tested to cycle count Australian Standards requirements
- Adjustable closing speed with European dampeners providing a soft close action
- Polymer cone cap supplied and can be fitted on bottom hinge for anti-toe hold
- Suits 10 or 12mm thick glass gates (max 45kg)
- Easy gate installation: firstly, fit hinges to gate and place gate in proposed position. Once in correct position, screw off to wall/post through 2 x outer holes. Then open the gate and screw off through 2 x inner holes.

\$ 390.00		
Finish		
Post Adapter		
Quantity:		
Add to Cart		



Polished Stainless Polaris 125 Series Glass/Wall Hinges with Square Post Adapter Plate

Includes Hinges + 50mm Square Post Adapter

- Polished Stainless Steel Finish
- 2205 grade stainless steel
- · 4x fixing holes to wall/post
- Self closing pool fence compliant safety hinge
- Tested to cycle count Australian Standards requirements
- Adjustable closing speed with European dampeners providing a soft close action
- Polymer cone cap supplied and can be fitted on bottom hinge for anti-toe hold
- Suits 10 or 12mm thick glass gates (max 45kg)
- Easy gate installation: firstly, fit hinges to gate and place gate in proposed position. Once in correct position, screw off to wall/post through 2 x outer holes. Then open the gate and screw off through 2 x inner holes.

\$ 368.00		
Finish		
Post Adapter		
Quantity:		
Add to Cart		



Satin Stainless Polaris 125 Series Glass/Wall Hinges with Square Post Adapter Plate

Includes Hinges + 50mm Square Post Adapter

- Satin Stainless Steel Finish
- 2205 grade stainless steel
- 4x fixing holes to wall/post
- · Self closing pool fence compliant safety hinge
- Tested to cycle count Australian Standards requirements
- Adjustable closing speed with European dampeners providing a soft close action
- Polymer cone cap supplied and can be fitted on bottom hinge for anti-toe hold
- Suits 10 or 12mm thick glass gates (max 45kg)
- Easy gate installation: firstly, fit hinges to gate and place gate in proposed position. Once in correct position, screw off to wall/post through 2 x outer holes. Then open the gate and screw off through 2 x inner holes.

Note: You will need to use a Deluxe Soft Close Glass to Wall Gate Panel with these hinges. The cut out in the glass needs to match the cut out specified for these hinges.
\$ 368.00
\$ 300.00
Finish
Post Adapter
Quantity:

Add to Cart



Matt Black Polaris 125 Series Glass/Wall Hinges with Square Post Adapter Plate

Includes Hinges + 50mm Square Post Adapter

- · Matt Black Finish
- · 2205 grade stainless steel
- 4x fixing holes to wall/post
- Self closing pool fence compliant safety hinge
- Tested to cycle count Australian Standards requirements
- Adjustable closing speed with European dampeners providing a soft close action
- Polymer cone cap supplied and can be fitted on bottom hinge for anti-toe hold
- Suits 10 or 12mm thick glass gates (max 45kg)
- Easy gate installation: firstly, fit hinges to gate and place gate in proposed position. Once in correct position, screw off to wall/post through 2 x outer holes. Then open the gate and screw off through 2 x inner holes.


Note: You will need to use a Deluxe Soft Close Glass to Wall Gate Panel with these hinges. The cut out in the glass needs to match the cut out specified for these hinges.

\$ 390.00

Finish

Post Adapter

Add to Cart



600 x 1200mm Premium Soft Close Hinge Panels

Premium Soft Close Glass Gate Hinge Panel. Used to swing a glass gate off.

- Width: 600mmHeight: 1200mmThickness: 12mm
- Thickness: 12mnWeight: 22kg
- Cutouts: 2 x Cutouts to suit premium soft close hinges

Glass is certified to Australian Standards


Note: This panel will need to be secured to a post or another glass panel using Glass Braces or Glass Clamps. It will not hole a gate if only supported by Spigots.

\$62.00

Size

Quantity:

Add to Cart



800 x 1200mm Premium Soft Close Hinge Panels

Premium Soft Close Glass Gate Hinge Panel. Used to swing a glass gate off.

Width: 800mmHeight: 1200mmThickness: 12mmWeight: 29kg

• Cutouts: 2 x Cutouts to suit premium soft close hinges

Glass is certified to Australian Standards


Note: This panel will need to be secured to a post or another glass panel using Glass Braces or Glass Clamps. It will not hole a gate if only supported by Spigots.

\$83.00

Size

Quantity:

Add to Cart



1000 x 1200mm Premium Soft Close Hinge Panels

Premium Soft Close Glass Gate Hinge Panel. Used to swing a glass gate off.

Width: 1000mmHeight: 1200mmThickness: 12mmWeight: 36kg

• Cutouts: 2 x Cutouts to suit premium soft close hinges

Glass is certified to Australian Standards

\$ 102.00

Size

Add to Cart

Page 1 of 13

- StartPrev
- 1

- 2 3 4 5 6 7 8 9 10 Next End